

SAGITTARIUS A*



On a still larger scale, oxygen has been detected in intergalactic filaments millions of light years in length. This oxygen was likely produced more than ten billion years ago, in some of the first supernovas to occur in the history of the Universe. If the rate of supernovas gets so high that the combined effects of many supernova shock waves drives a galactic-scale wind that blows the gas out of the galaxy. A prime example is the galaxy M82.

flows away from the black hole, or it can create an intense electromagnetic field that

drives enriched material into the outer reaches of the galaxy and beyond.

Chandra images and spectra of individual supernova remnants reveal clouds of gas

rich in elements such as oxygen, silicon, sulfur, calcium and iron, and track the speed t which these elements have been ejected in the explosion. The Chandra image of the Cas A supernova remnant shows iron rich ejecta outside silicon-rich ejecta, thus indicating that turbulent mixing and an aspherical explosion turned much of the original

star inside out. Observations of Doppler-shifted emission lines for Cas A and other su-

pernova remnants are providing three-dimensional information on the distribution and velocity of the supernova ejecta which will help to constrain models for the explosion.

On a larger scale, observations of galaxies undergoing bursts of star formation show that vast regions of these galaxies have been enriched by the combined action of thousands of supernovas. The Antennae galaxy system was produced by the collision of two galaxies. This collision created bursts of star formation and, few million years

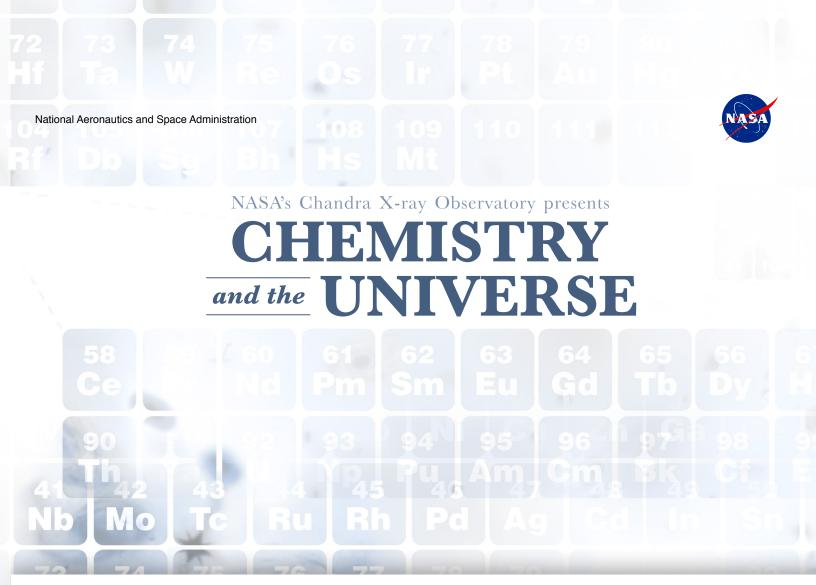


Galactic winds such as the one in M82 are rare today, but they were common billions of years ago when galaxies were very young and stars were forming rapidly because of frequent collisions between galaxies. Chandra showed that the Sculptor Wall, a collection of gas and galaxies that stretches across tens of millions of light years, contains a vast reservoir of gas enriched in oxygen from galactic winds. The Sculptor Wall is thought to be part of an enormous web of hot, diffuse gas containing as much as half of all the ordinary matter in the Universe.

http://chandra.si.edu

For more information go to: NASA's Marshall Space Flight Center, Huntsville, Ala., manages the Chandra program for the agency's Science Mission Directorate. The Smithsonian Astrophysical Observatory controls science and flight operations from the Chandra X-ray Center in Cambridge, Mass.

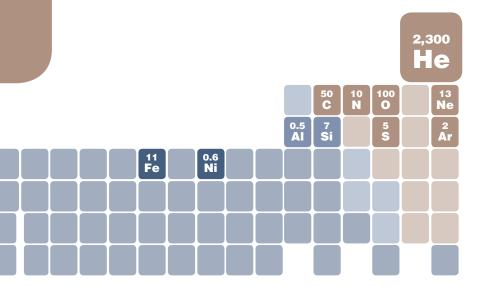
National Aeronautics and Space Administration



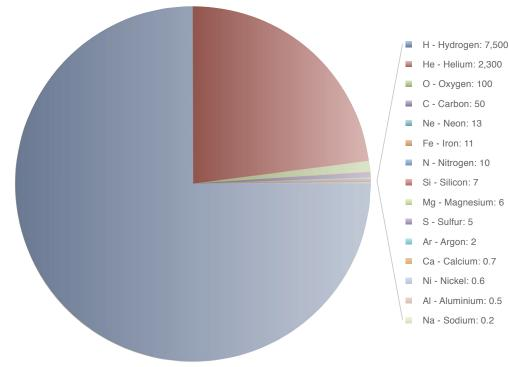
In this version of the periodic table, the average relative abundance by mass of the various elements in the Universe is indicated by the number in the square, which gives the abundance in parts per 10,000. The sum of the abundances of all the elements without numbers is less than one part per 10,000. The abundances give important clues to the nuclear reactions and cosmic settings required to produce the various elements.

www.nasa.gov

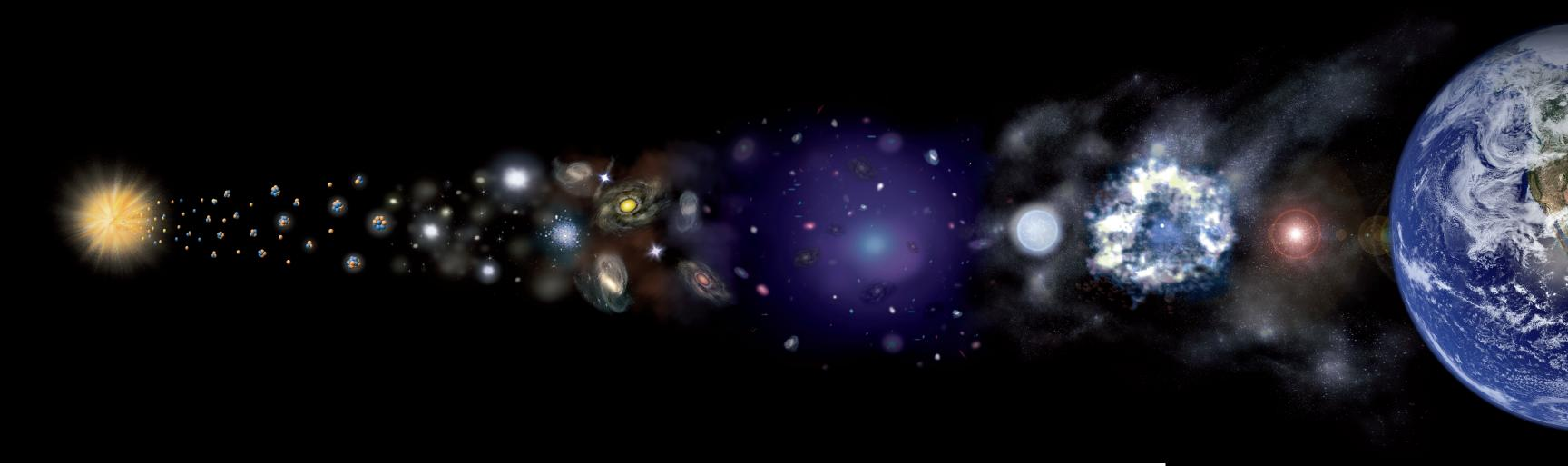




This pie chart illustrates the average abundance by mass of the various elements in the Universe (called the cosmic abundances) in parts per 10,000. The large abundance of hydrogen and helium and the small abundances of all the rest of the elements (about 2% of the total), as well as evidence from other observations, indicate that the Universe was once composed on just one element, hydrogen, and that the nuclear fusion reactions that produce the heavier elements have proceeded very slowly over the 13.7 billion year history of the Universe. This is a good thing, since otherwise the Sun would have likely burned out long ago.



THE PERIODIC TABLE for ASTRONOMY



The Periodic Table of Elements is an organized way of displaying information about the approximately 100 chemical building blocks of the Universe. The number that is above the letter in each box is the atomic number for that element. It represents the number of protons in one atom of the element.

للنال																	пе	
3 Li	4 Be											5 B	6 C	7 N	8 0	9 F	10 Ne	
11 Na	12 Mg											13 Al	14 Si	15 P	16 S	17 Cl	18 Ar	
19 K	20 Ca	21 Sc	22 Ti	23 V	24 Cr	25 Mn	26 Fe	27 Co	28 Ni	29 Cu	30 Zn	31 Ga	32 Ge	33 As	34 Se	35 Br	36 Kr	
37 Rb	38 Sr	39 Y	40 Zr	41 Nb	42 Mo	43 TC	44 Ru	45 Rh	46 Pd	47 Ag	48 Cd	49 In	50 Sn	51 Sb	52 Te	53 	54 Xe	
55 Cs	56 Ba	57 La	72 Hf	73 Ta	74 W	75 Re	76 Os	77 Ir	78 Pt	79 Au	80 Hg	81 TI	82 Pb	83 Bi	84 Po	85 At	86 Rn	
87 Fr	88 Ra	89 Ac	104 Rf	105 Db	106 Sg	107 Bh	108 Hs	109 Mt	110 Ds	111 Rg	112 Cn		114		116		118	
		\ \	· · · · ·															
			N.															
	58 59 60 61 62 63 64 65 66 67 68 69 70 71													71				
				Ce	Pr	Nd		Sm	Eu	Gd	Tb	Dy	Ho	Er	Tm	Yb	Lu	

90 91 92 93 94 95 96 97 98 99 100 101 102 103 Th Pa U Np Pu Am Cm Bk Cf Es Fm Md No Lr

2

Chemistry, the study of the intricate dances and bondings of low-energy electrons to form the molecules that make up the world we live in, may seem far removed from the thermonuclear heat in the interiors of stars and the awesome power of supernovas. Yet, there is a fundamental connection between them.

To illustrate this connection, the familiar periodic table of elements—found in virtually every chemistry class—has been adapted to show how astronomers see the chemical Universe. What leaps out of this table is that the simplest elements, hydrogen and helium, are far and away the most abundant.

The Universe started out with baryonic matter in its simplest form, hydrogen. In just the first 20 minutes or so after the Big Bang, about 25% of the hydrogen was converted to helium. In essence, the chemical

THE PERIODIC TABLE

history of the Universe can be divided into two mainphases: one lasting 20 minutes, and the rest lasting for 13.7 billion years and counting.

After that initial one third of an hour, the expanding Universe cooled below the point where nuclear fusion could operate. This meant that no evolution of matter could occur again until stars were formed a few million years later. Then the buildup of elements heavier than helium could begin.

Stars evolve through a sequence of stages in which nuclear fusion reactions in their central regions build up helium and other elements (see illustration, far right). The energy supplied by fusion reactions creates the pressure needed to hold the star up against gravity. Winds of gas escaping from stars distribute some of this processed matter into space in a relatively gentle manner and supernovas do it violently.

As the enrichment of the interstellar and intergalactic gas has proceeded over vast stretches of space and time, the chemistry of the cosmos has become richer, too. Subsequent generations of stars have formed from interstellar gas enriched in heavy elements. Our Sun, Solar System, and indeed the existence of life on Earth are direct results of this long chain of stellar birth, death, and rebirth. In this way, the evolution of matter, stars and galaxies are all inextricably tied together and so too are astronomy and chemistry.

One of the principal scientific accomplishments of the Chandra X-ray Observatory has been to help unravel how the chemical enrichment by stellar winds and supernovas works on a galactic and intergalactic scale.

The chemical composition of the Universe has been constantly changing throughout its 13.7 billion year history. Illustration (not to scale): NASA/CXC/M.Weiss

PRE-SUPERNOVA STAR ILLUSTRATION

